MAVC-010000-002593



VCO, SMT 2496-2690 MHz

Rev. VD

Features


- · High Performance, Low Cost
- · Low Phase Noise
- Miniature SMT Package (LSM1)
- RoHS Compliant

Description

This VCO, in a SMT package, provides electrical shielding, easy PCB assembly and repeatable performance. The oscillator is designed for use in wireless base stations and other applications.

M/A-COM VCOs are manufactured in an ISO9001 certified facility, incorporating surface mount assembly and automated electrical testing. This ensures consistent electrical performance and quality over volume production quantities.

Devices are designed to function after exposure to the shock. vibration, thermal shock and moisture conditions typically encountered in base station and other infrastructure environments.



Pin Configuration

Pin No.	Function
1	RF Output
2	V _{CC}
3	V _{tune}
4	GND

Electrical Specifications¹:

 $T_A = +25^{\circ}C$, $Z_0 = 50$ Ohms, $V_{cc} = 5V$.

Parameter	Test Conditions	Units	Min	Тур	Max
Frequency Range	Over T _{op} ²	MHz	2496		2690
RF Output Power	Over V _{CC} and T _{op} ²	dBm	+1	+3	+5
Tuning Voltage	Over T _{op} ²	V	1		18
Phase Noise	SSB at 10 kHz offset from carrier SSB at 100 kHz offset from carrier SSB at 1000 kHz offset from carrier SSB at 10 MHz offset from carrier	dBc/Hz			-98 -120 -140 -155
Tuning Sensitivity		MHz/V	12		20
Harmonic Output		dBc			-12
Frequency Pushing	$V_{CC} = +8.0 \pm 0.5 V$	MHz/V			8
Frequency Pulling	1.5:1 VSWR load, all phases	MHz			10
Tuning input capacitance		pF			50
Supply Current(I _{CC})				40	47
Supply Voltage (V _{CC})	VCO oscillates	V	7.5	8	8.5

- 1. All specification limits are indicated values @ +25 °C and apply over Fout unless otherwise stated.
- 2. See Absolute Maximum Ratings for operating temperature.

Commitment to produce in volume is not guaranteed.

typical. Mechanical outline has been fixed. Engineering samples and/or test data may be available.

[•] China Tel: +86.21.2407.1588

MAVC-010000-002593



VCO, SMT 2496-2690 MHz

Rev. VD

Absolute Maximum Ratings $T_A = +25$ °C

Parameter	Absolute Maximum	
Supply Voltage (V _{CC})	8.5 V	
Operating Temperature	-40°C to +85°C	
Storage Temperature	-45°C to +120°C	
Solder Assembly Temperature	See App Note M2032	

^{1.} Operation of this device above any one of these parameters may cause permanent damage.

Ordering Information

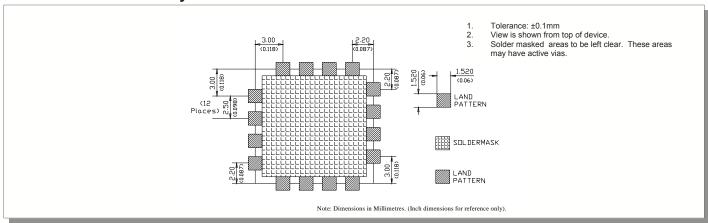
Part Number	Package
MAVC-010000-002593	Tape and Reel (500/Reel) ¹

1. See application note M513.

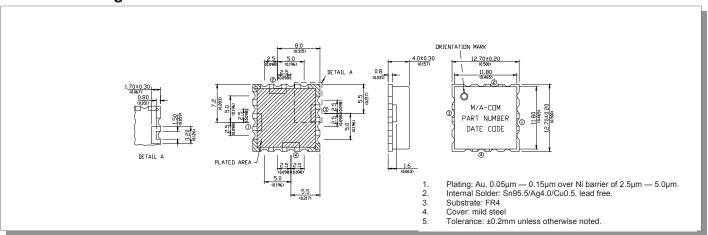
Environmental Specifications

Devices are designed to function after exposure to vibration, thermal shock and moisture conditions. See MVS Qual Report for details of tests performed.

Recommended PCB Layout



Outline Drawing



ECO History

Rev	Date	Description	Ву
D	8thJuly2009	Update maximum current specification	SC

• North America Tel: 800.366.2266 • Europe Tel: +353.21.244.6400

• India Tel: +91.80.43537383 Visit www.macomtech.com for additional data sheets and product information.

• China Tel: +86.21.2407.1588